

DATE:

CHECKED:

HRL-0050-1 HEATLESS DESICCANT AIR DRYER GENERAL ARRANGEMENT

SHEET: 1 OF 2

DRAWING NO. AT20-391

REV.

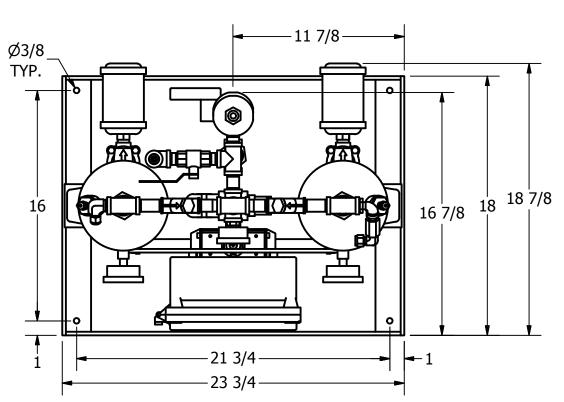
TOLERANCES UNLESS OTHERWISE SPECIFIED:

FRACTIONS = \pm 1/4 "
ANGLES = \pm 3°

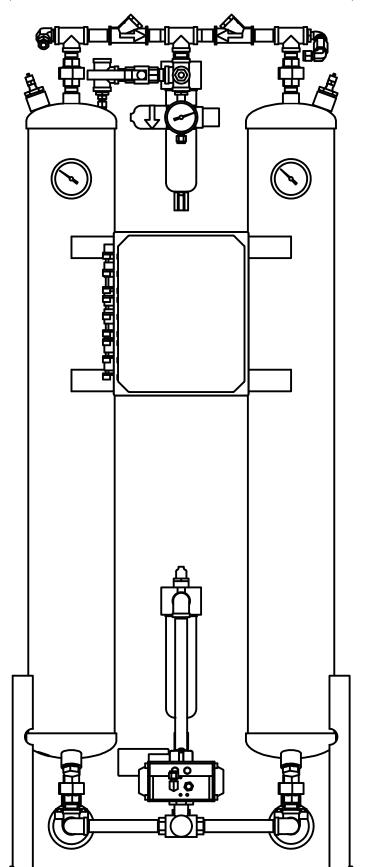
INCHES = \pm 1/2 " FINISH = 250 THE SPECIFICATIONS AND DRAWINGS DISCLOSED HEREIN ARE THE SOLE PROPERTY OF ALTEC AIR, AND SHALL NOT BE COPIED OR USED AS THE BASIS FOR SALE OR MANUFACTURE WITHOUT EXPRESS WRITTEN PERMISSION.

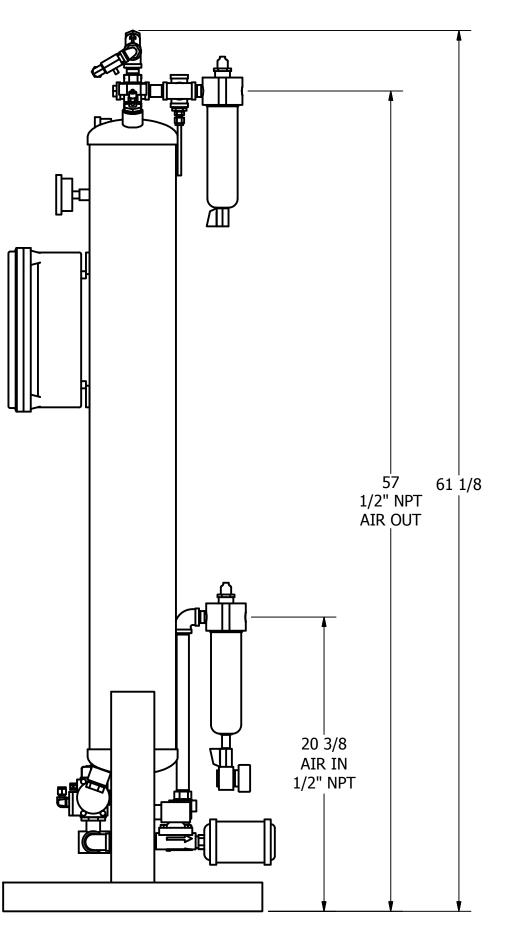
REVISION LOG

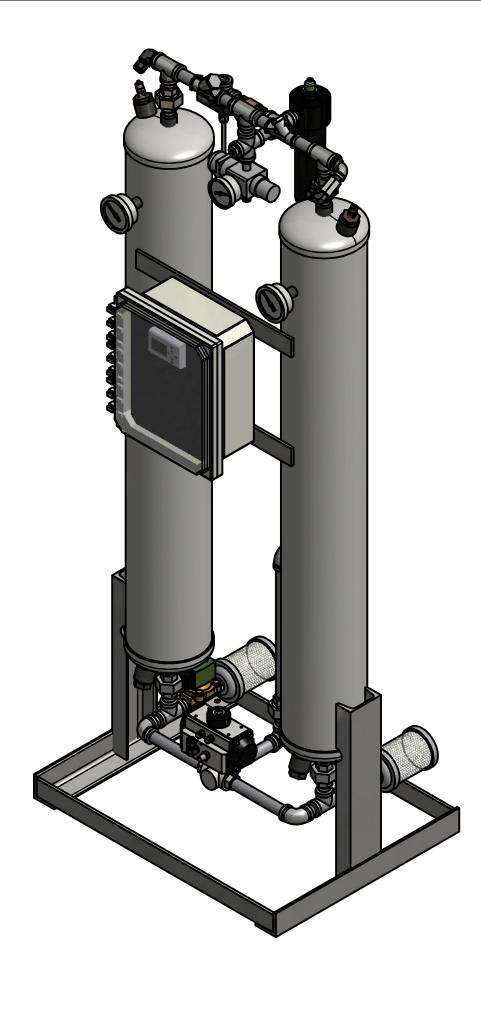
EV.	ECO.	DESCRIPTION	DATE	APPROVED
F	1162	PRODUCTION UPDATES	7/13/2021	WS



SCALE: N/A







PRELIMINARY



CHECKED:

HRL-0050-1 HEATLESS DESICCANT AIR DRYER GENERAL ARRANGEMENT

DRAWING NO.

AT20-391

F REV.

TOLERANCES UNLESS OTHERWISE SPECIFIED:

FRACTIONS =± 1/4 "

ANGLES = \pm 3° INCHES = \pm 1/2 "

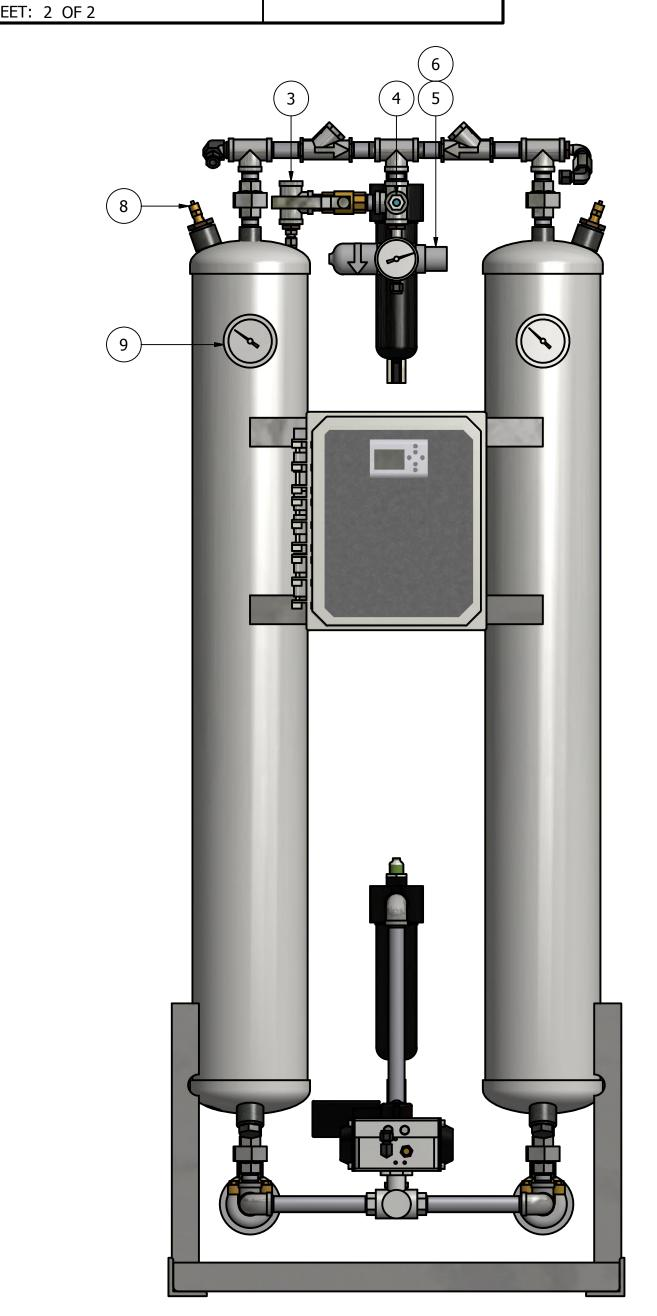
FINISH = 250

THE SPECIFICATIONS AND DRAWINGS DISCLOSED HEREIN ARE THE SOLE PROPERTY OF ALTEC AIR, AND SHALL NOT BE COPIED OR USED AS THE BASIS FOR SALE OR MANUFACTURE WITHOUT EXPRESS WRITTEN PERMISSION.

REVISION LOG

REV.	ECO.	DESCRIPTION	DATE	APPROVED
F	1162	PRODUCTION UPDATES	7/13/2021	WS

MR	DATE: 2/23/2015		H1ZU-331
	DATE:	SCALE: N/A	SHE
			12
13)			11)
15)			



PARTS LIST QTY DESCRIPTION **ITEM** CHECK VALVE, OUTLET 2 PARTICULATE AFTER-FILTER 2 1 DEW POINT MONITOR (OPTIONAL) 3 1 MOISTURE INDICATOR 1 4 PRESSURE REGULATOR, CONTROL 5 1 PRESSURE GAUGE, CONTROL 6 1 NEEDLE VALVE, PURGE 7 1 RELIEF VALVE, TANK 8 2 PRESSURE GAUGE, TANK 9 2 10 3 WAY BALL VALVE, INLET COALESCER PRE-FILTER 11 1 TIMED DRAIN 12 1 SOLENOID, EXHAUST 2 13 MUFFLER, EXHAUST 2 14 55 LBS DESICCANT

PRELIMINARY